

# INVESTOR PRESENTATION

February 2025





#### Safe Harbor Statement

Some of our comments and materials in this presentation constitute forward-looking statements that reflect management's current views and estimates of future economic circumstances, industry conditions, Company performance and financial results. These statements and materials are based on many assumptions and factors that are subjected to risks and uncertainties. To the extent permitted under applicable law, IDC assumes no obligation to update any forward-looking statements as a result of new information or future events.

## **Table of contents**

I. C	Company Overview	03
II. C	Detailed Business Segments	09
i.	Industrial Park	10
ii.	Residential & Commercial RE	20
iii.	Energy	21
iv.	Other Services	23

### **Company Overview**

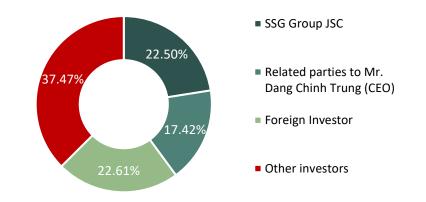


#### **Company Overview**

Established	2000
Stock Exchange	Hanoi Stock Exchange (HNX)
Shares Outstanding	329,999,929
Number of Employees	More than 1,100
Foreign Ownership* / Limit	22.61% / 49.0%

#### **Shareholder Structure**

As of 04 February, 2025



(\*) As of 04/02/2025

#### Streamlined business model enables us to leverage our competitive advantages toward capturing global trends





**Industrial Real Estate** 



**Residential & Commercial RE** 



**Energy** 



**Other Services** 



3,737 ha of IP land >1,300 ha in pipeline



10 current projects >70ha land bank







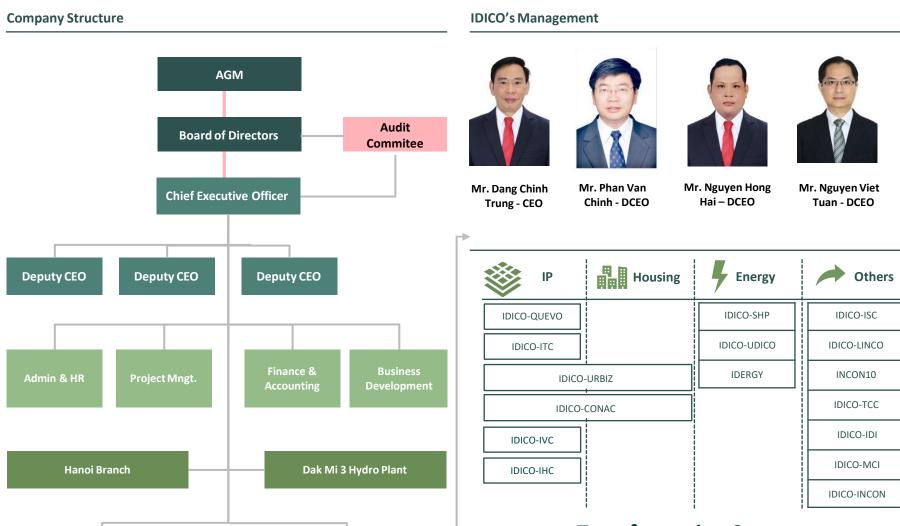




## **Organizational Structure**

3 Associated/Affiliated Companies





#### **Transformation Strategy**

Functional specialization starting at the subsidiary level

16 Subsidiaries

#### **IDICO's Transformation**

Digital

transformation



5

#### Sustainable Growth

Exploring pathways to enhance our IPs' sustainability footprint under UN's SDG framework



Technology integrations enable timely information update & data intelligence

IDICO at the Conference on Eco-Industrial Zone Development

**Commitment on** long-term value creation for our stakeholders

#### Information **Transparency**

**Human Capital** 

Investing in training

the professional

competency of our

workforce

Establishment of the IR team to disseminate corporate information to shareholders



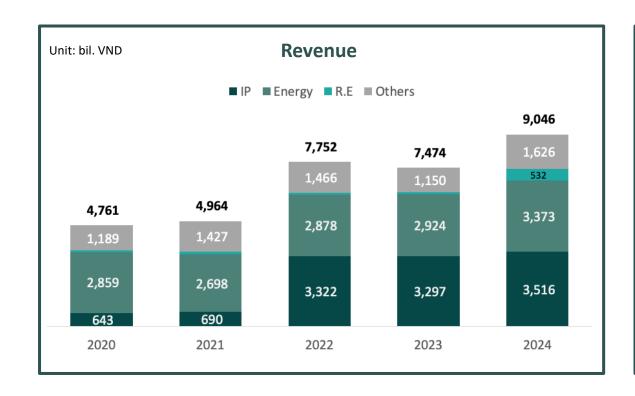
Corporate training at IDICO

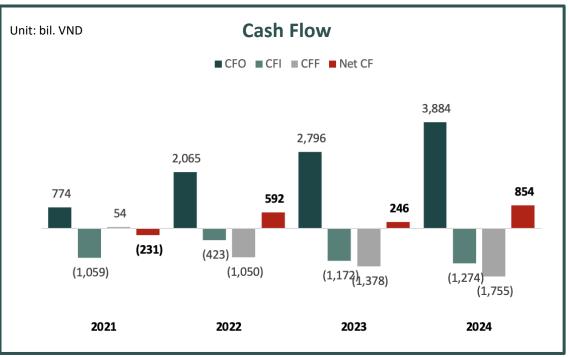


Analyst Tour

**INVESTOR PRESENTATION** 

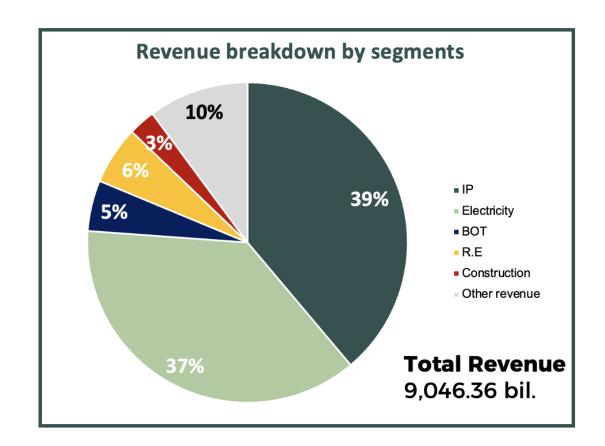


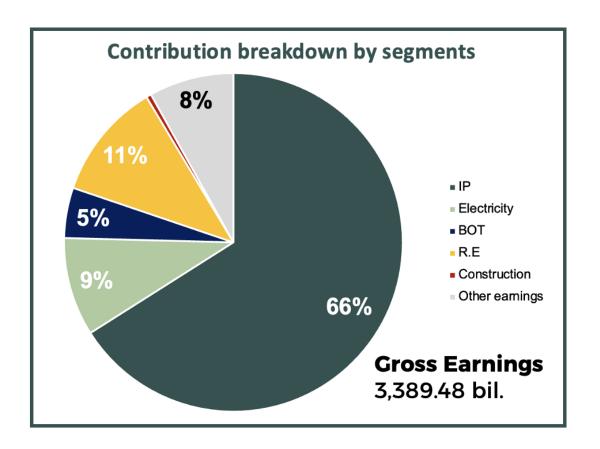




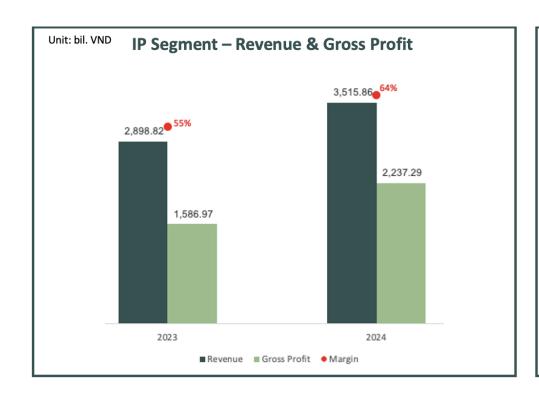


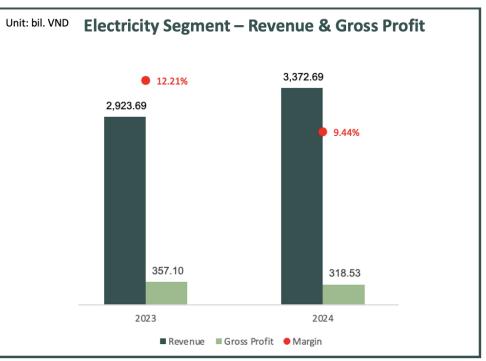
FY 2024



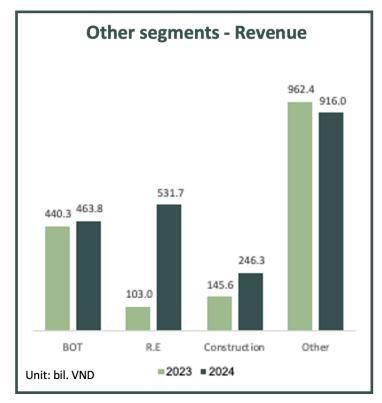


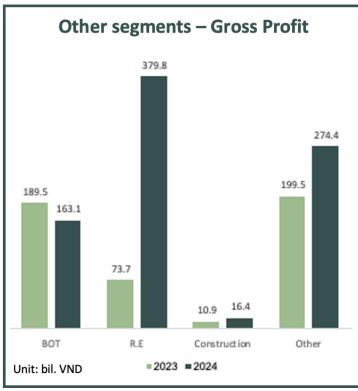


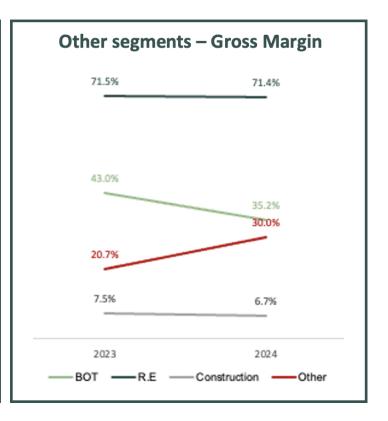




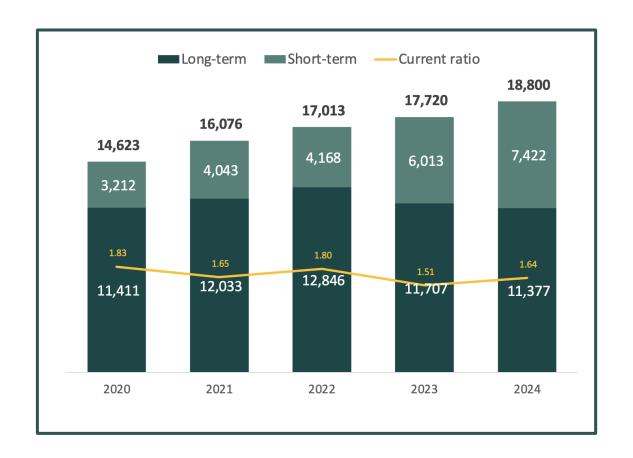


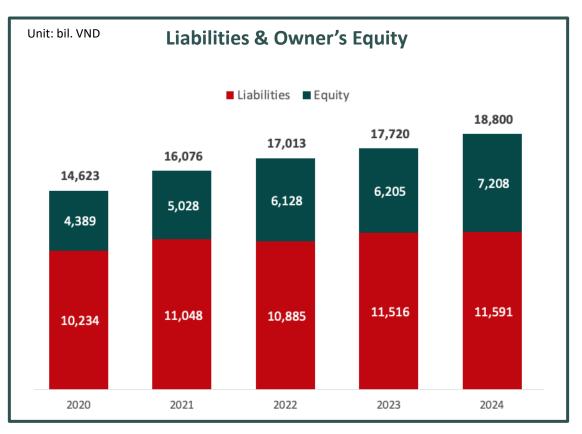
















#### Safe Harbor Statement

Some of our comments and materials in this presentation constitute forward-looking statements that reflect management's current views and estimates of future economic circumstances, industry conditions, Company performance and financial results. These statements and materials are based on many assumptions and factors that are subjected to risks and uncertainties. To the extent permitted under applicable law, IDC assumes no obligation to update any forward-looking statements as a result of new information or future events.

## **Table of contents**

I. Company Overview		03
II. C	Detailed Business Segments	09
i.	Industrial Park	10
ii.	Residential & Commercial RE	20
iii.	Energy	21
iv.	Other Services	23

#### **Segment: Industrial Park**



**13 IPs** 

In portfolio

8 IPs

4,073 ha

**Total IP Land area** 

2,949.3 ha

**Gross Leasable Area** 

> 1,000 ha

in planned pipeline

45% Occ.

of Available IPs

**Client Profile** 



**Available for business** 

> **290** Clients

**Including FDI & domestic** 

\$8B

Approx. value of clients' investments

**Notable Names** 











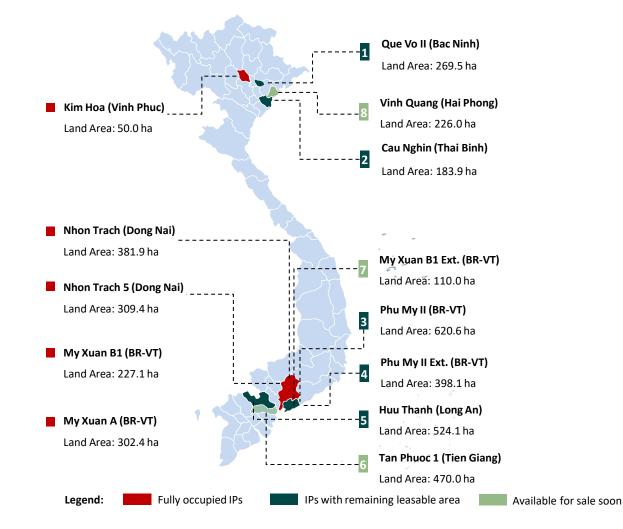






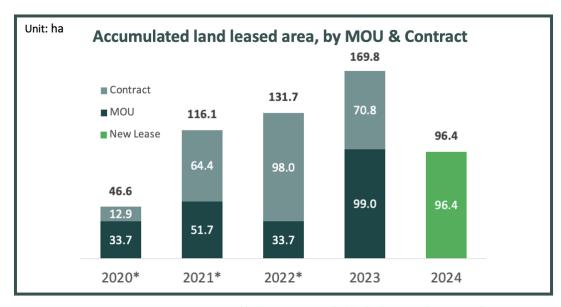


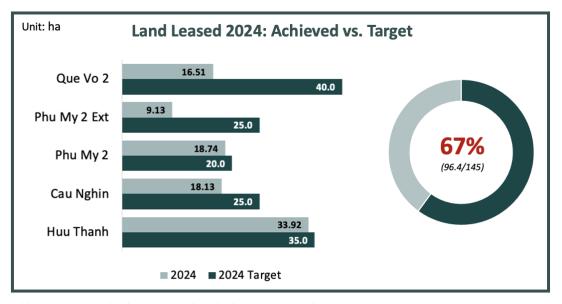




## **IP Leasing Results**







(\*) The contracts included MOUs from previous year converted into contracts in the reported period. From 2024, the phrase "new lease" is used to refer to all new transactions, including MOUs or contracts, without duplication.

## **IP Portfolio Update**



#### **CURRENT IP PORTFOLIO UPDATE END OF 2024**

Project	Location	IDC's Own.	Land Area (ha)	GLA (ha)	Remaining GLA	Occ. %	Avg Leasing Rate
Fully occupied projects			1,270.8	948.9		100.0%	
Kim Hoa	Vinh Phuc	100%	50.0	45.9		100.0%	-
My Xuan B1	Ba Ria - VT	<b>51</b> %	227.1	160.4		100.0%	-
My Xuan A	Ba Ria - VT	100%	302.4	229.3		100.0%	-
Nhon Trach I	Dong Nai	100%	381.9	284.1		100.0%	-
Nhon Trach V	Dong Nai	100%	309.4	229.2		100.0%	-
IPs being commercialized			2,802.2	2,000.4	1,092.0	45%	135.0
Cau Nghin	Thai Binh	100%	183.9	102.8	58.0	44%	81.0
Huu Thanh	Long An	100%	524.1	395.4	236.3	40%	161.0
Phu My II	Ba Ria - VT	100%	620.6	443.3	46.2	90%	124.0
Phu My II Ext.	Ba Ria - VT	100%	398.1	273.2	95.5	65%	126.0
Que Vo II	Bac Ninh	54.94%	269.5	177.4	47.8	<b>73</b> %	150.0
Tan Phuoc 1	Tien Giang	65%	470.0	362.8	362.8	0%	N/A
My Xuan B1 Ext.	Ba Ria - VT	51%	110.0	83.4	83.4	0%	N/A
Vinh Quang, Phase 1 (*)	Hai Phong	99.99%	226.01	162.2	162.2	0%	N/A

<sup>(\*)</sup> Decision established in 05 January 2025.

Total Area of Vinh Quang IP is 350ha. Phase 1: 226ha, Phase 2: 124ha (2026-27)

#### **UPCOMING IPs**

Pipeline IP	Total Area	Status
Other IPs	> 1.000ha	Subject to proposal to local authority.
Total area	> 1.000 ha	

## **Huu Thanh IP - Long An Province**



2019

2069

**524.1ha** 

395.4ha

40%

\$161/sqm

**Lease Start** 

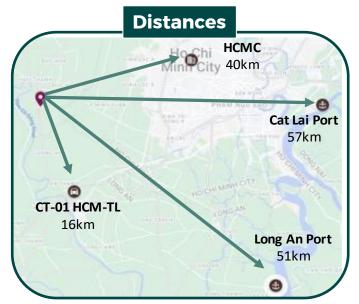
**Lease End** 

**Land Area** 

**Gross Leasable Area** 

**Occupancy Rate** 







## Phu My 2 IP - Ba Ria Vung Tau Province



2005

2055

620.6ha

443.3ha

90%

\$124/sqm

**Lease Start** 

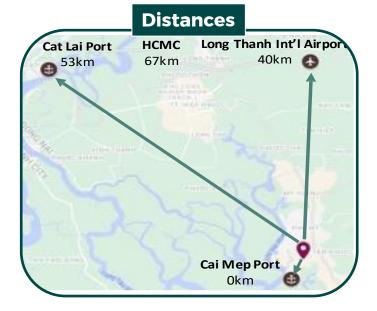
**Lease End** 

**Land Area** 

**Gross Leasable Area** 

**Occupancy Rate** 







## Phu My 2 Extension IP - Ba Ria Vung Tau Province



2008

2058

398.1ha

273.2ha

65%

\$126/sqm

**Lease Start** 

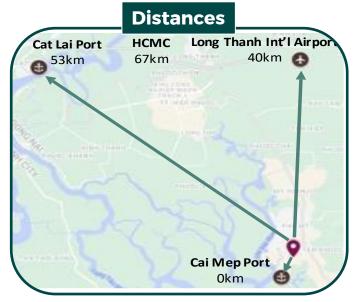
**Lease End** 

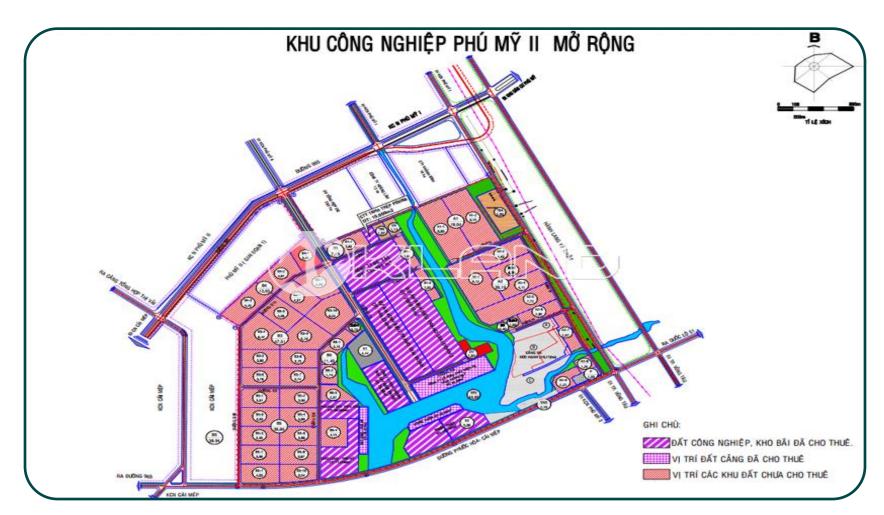
**Land Area** 

**Gross Leasable Area** 

**Occupancy Rate** 







## **Cau Nghin IP - Thai Binh Province**



2012

2062

183.9ha

**102.8ha** 

44%

\$81/sqm

**Lease Start** 

**Lease End** 

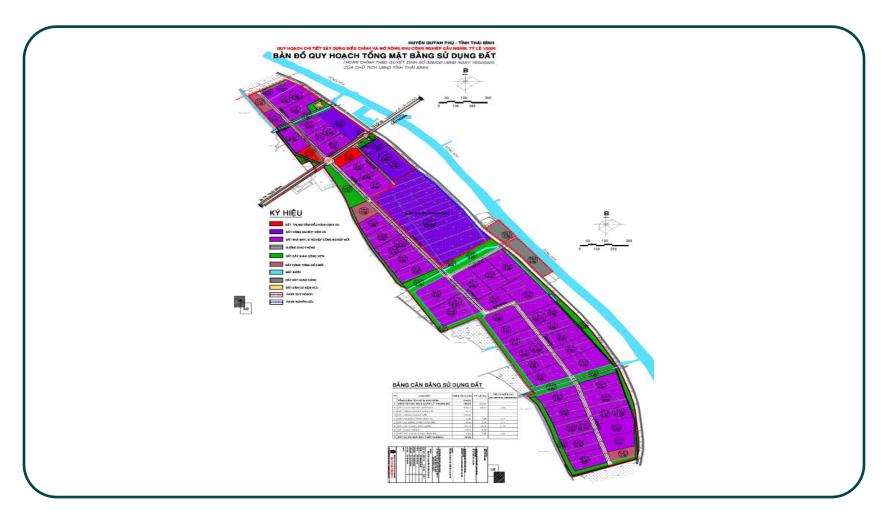
**Land Area** 

**Gross Leasable Area** 

**Occupancy Rate** 







## **Que Vo 2 IP - Bac Ninh Province**



2007

2057

269.5ha

177.4ha

73%

\$150/sqm

**Lease Start** 

**Lease End** 

**Land Area** 

**Gross Leasable Area** 

**Occupancy Rate** 

**Recent price** 

#### **Notable Clients**





#### Distances





### **Tan Phuoc 1 IP - Tien Giang Province**



2024

2074

470.0ha

362.8 ha

0%

N/A

**Lease Start** 

**Lease End** 

**Land Area** 

**Gross Leasable Area** 

**Occupancy Rate** 

**Recent price** 

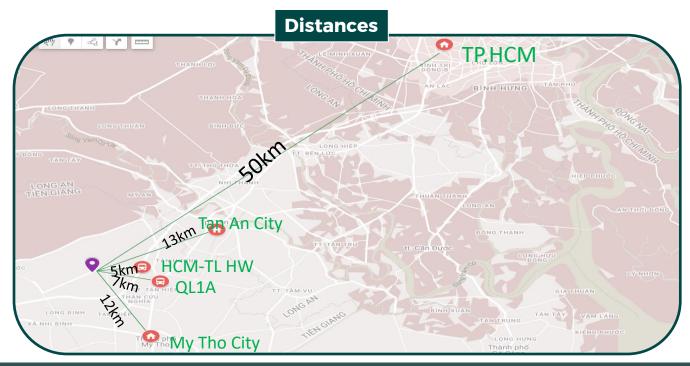
#### **Status**

IDICO Tien Giang JSC was approved by Prime Minister via Decision 471/QĐ-TTg dated 31 May 2024 to develop and invest in infrastructure in Tan Phuoc IP, Tien Giang.

Location: Tan Lap 1 Commune, Ward Tan Phuoc, Tien Giang Province

**CAPEX**: 5,936.5 bil. VND

Investment timeline: 15-18 months





## **My Xuan B1 Extension IP - Ba Ria Vung Tau Province**



2024

2074

110.0ha

83.4 ha

a Oc

N/A

**Lease Start** 

**Lease End** 

**Land Area** 

**Gross Leasable Area** 

**Occupancy Rate** 

0%

**Recent price** 

#### **Status**

IDICO Tien Giang JSC was approved by Prime Minister via Decision 996/QĐ-TTg dated 17 Sep 2024 to develop and invest in infrastructure in My Xuan B1 Extenstion IP, BR-VT.

**Location**: Ward My Xuan, Phu My Town, Ba Ria Vung Tau Province

**CAPEX**: 1,988.6 bil. VND

**Investment timeline**: 15-18 months



## Vinh Quang IP (Phase 1) - Hai Phong Province



2025

2075

226.0ha

N/A ha

0%

**Occupancy Rate** 

N/A

**Lease Start** 

**Lease End** 

Land Area (\*)

**Gross Leasable Area** 

**Recent price** 

#### **Status**

IDICO Vinh Quang was approved by Prime Minister via Decision 29/QĐ-TTg dated 05 Jan 2025 to develop and invest in infrastructure in Vinh Quang IP, Hai Phong Province.

Location: Vinh Quang commune, Cong Hien, Thanh Luong, Vinh Bao district, Hai

Phong city

CAPEX: 3,550.804 bil. VND

Investment timeline: 15-18 months

<sup>(\*)</sup> Total Area of Vinh Quang IP is 350ha. Phase 1: 226ha, Phase 2: 124ha (2026-27).

## **Segment: Residential & Commercial RE**



The case for workforce and social housing



**Comprehensive IP ecosystem** 

Affordable housing for local communities

Market visibility and leadership

8 projects

commercialized

10 projects

current pipeline

~52 ha

deployed

>70 ha

land area

Changed from last report

No.	Current Pipeline	Location	Project Owner	IDICO's Own	Land Area sqm	Status
	Social & Workers' Housing Projects					
1	Nhon Trach IP workers' housing project (1)	Dong Nai	IDICO - URBIZ	100.0%	100,284	Completed adjustment and was approved by Department
2	Nhon Trach IP workers' housing project (2)	Dong Nai	IDICO - URBIZ	100.0%	100,000	of Construction for the construction planning for 2 9-level building blocks. Submitting documents to adjust 1/500 plan.
3	Huu Thanh residential area and workers' housing project (In Home Huu Thanh)	Long An	IDICO - LINCO	51.0%	470,939	Received the land-handover Decision & Periodic Investment Disbursement. Completed land price for Phase 1 (33.44ha).
4	Nhon Trach 1 Resettlement Project and Hiep Phuoc apartment building (In Home Hiep Phuoc)	Dong Nai	IDICO-UDICO	66.9%	48,676	Submit application for adjustment of Investment Certificate
5	Vinh Cuu social housing project	Dong Nai	IDICO - URBIZ	100.0%	600,840	Research and propose investment projects according to "Eco-residential Area" scheme.
	Other commercial projects					
6	Apartment complex on National Route 1K Hoa An + In Home Bien Hoa	Dong Nai	IDICO-UDICO	66.9%	70,350	Adjusting Investment Certificate.
7	An Hoa Project	Dong Nai	IDICO - URBIZ	100.0%	38,886	Adjusting the construction planning.
8	IDICO-INCO 10 head office	Can Tho	IDICO – INCO 10	97.8%	4,627	Waiting for construction permit.
9	Bac Chau Giang Project (Osaka Garden)	Ha Nam	IDICO-CONAC	51.0%	56,527	Sold out Phase 1 & 2.
10	Central residential area expansion – Long An	Long An	IDICO - LINCO	51.0%	30,500	Handed-over 1.7ha to Aeon. The remaining ~7,000sqm is being converted to commercial land.



#### Our expertise in the energy supply chain paves the road for future adoption of DPPA

#### **Current Energy Infrastructure of IDICO**



**Hydropower plants** 

114 **MW** 



Đak Mi 3: 63 MW



Srok Phu Mieng: 51 MW



110/22 kV Power substations

**481** MVA



Tuy Ha: 229MVA



Nhon Trach 5: 189MVA



Huu Thanh Phase 1: 63MVA (Total 189MVA)

#### **Future Pipeline**

Proprietary grid infrastructure enables flexibility in RTS deployment at our IPs



Rooftop solar

120 MW



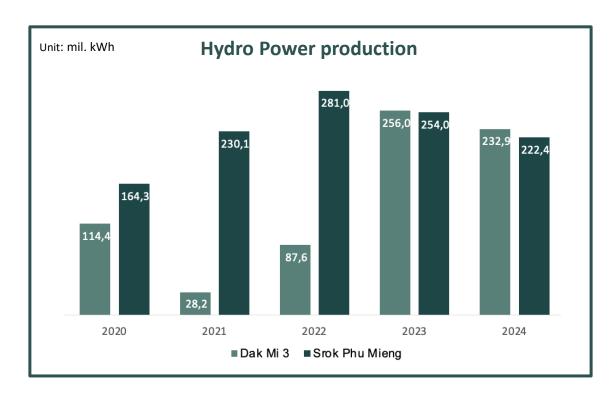
Complete Huu Thanh

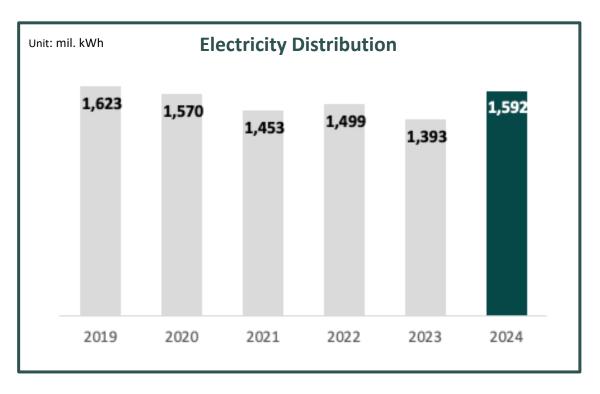
189 MVA

2023 - 2030

## **Segment: Energy (2)**







#### **Energy Pipeline Summary**

Pipeline IP Capacity		Updating condition			
Huu Thanh Substation 110/22 KV	189 MVA	COD Phase 1 in May 2024, start phase 2 in 2025.			
Rooftop Solar	100-120 MWp	COD ~ 14 MWp in 2024.			

## **Segment: Other Services**



#### Continually exploring new services to increase the value proposition of our IP

#### More than 25 years of experience in Construction



Dak Mi 3 hydropower project



Binh Phuoc concrete manufacturing plant



Workforce housing project in Nhon
Trach 1



Vietnam Aluminium Factory



BOT National Route 2 (Vinh Phuc)

#### BOT project



BOT National Route 1A An Suong – An Lac (HCMC)

#### **RBF & RBW Projects**



#### Ready-built factory (left) and ready-built warehouse (right)

Nhon Trach I	Phase 1 (1,3ha): 1 RBF/RBW Fully leased.				
RBF No.1	Phase 2 (3,6ha): Complete 2.12 ha and fully leased.				
	Phase 3 (3,38ha): 2025				
Huu Thanh	Phase 1 (1,1ha): Fully leased.				
RBF & RBW	Phase 2 (8,2ha): finalize fire fighting plan				
Nhon Trach I RBF No.2	Area 9.81ha. Planning.				

#### Water resource conservation





IDICO's IPs are uniformly developed with treatment facilities to recycle wastewater and maximize run-off capture



# Thank you for Attention!

**Investor Relations Team** 

## **More Question?**

